

# A Guide to the 10% Pay in Full Discount

When your Sailor is all set to make a paid-in-full booking, this step-by-step guide is here to help you seal the deal for a confirmed reservation. Remember—a paid-in-full booking rewards your Sailor with 10% off the voyage fare.

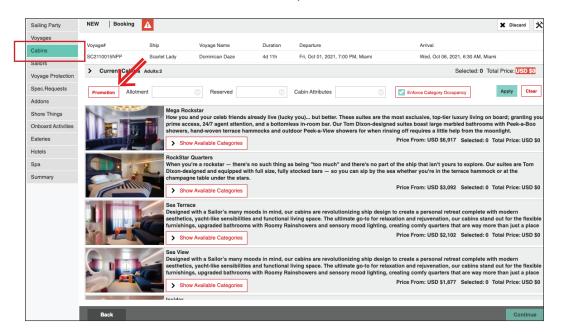
View a video walk-through here.

For a booking to be eligible for the 10% Pay in Full Discount, it must be:

- · Made 180 days out from sail date
- Fully paid—the entire invoice amount including voyage fare plus taxes and fees—within two hours of starting the reservation. (For paid in full bookings, Sailor will not receive a hold email.)

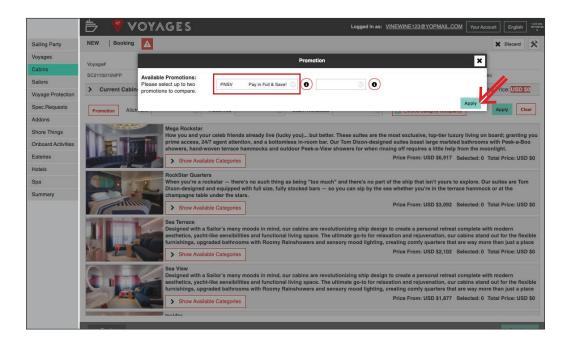
#### Step 1:

Once a Voyage date has been selected, in the Cabin selection page. Click on the red **Promotions** button on the top left hand corner of the Cabins list.



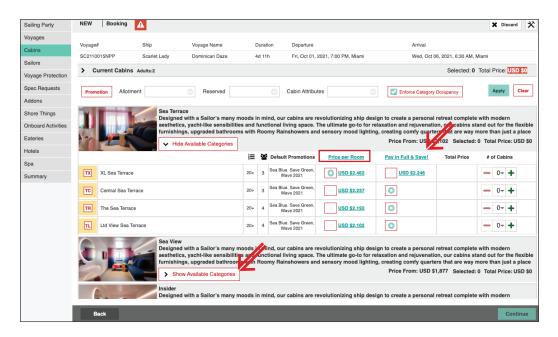
#### Step 2:

Select the "Pay in Full & Save" from available promotions and select Apply.



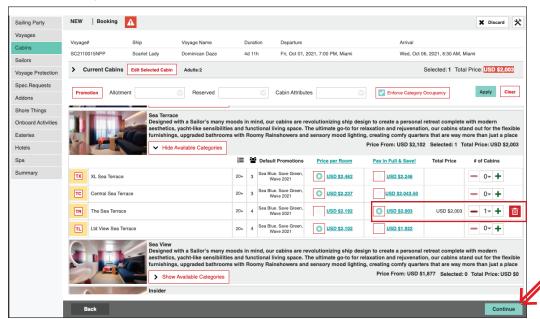
#### Step 3:

Select to expand **Show Available Categories** on desired Cabin type and **Pay in Full & Save!** column will appear. To populate, select the buttons on the **Price per Room** column and compare promotional pricing with the savings for your Sailors if they pay the same cabin in full.



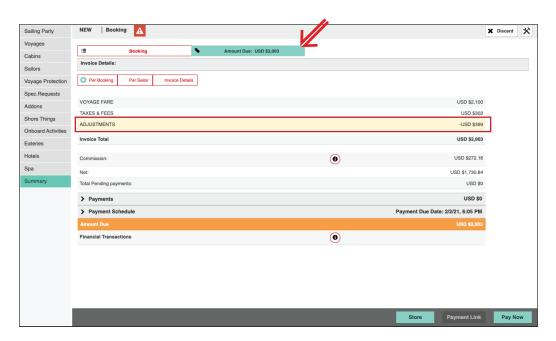
### Step 4:

If your Sailor wishes to pay in full, select the button to the left of the Pay in Full & Save! price and add desired cabin and select Continue.



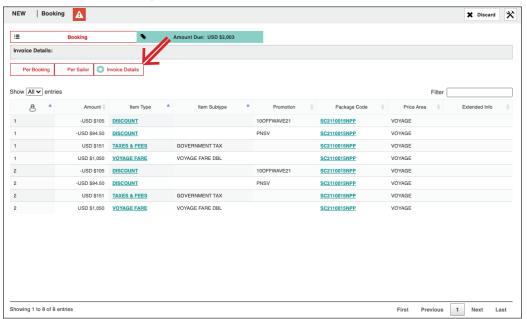
#### Step 5:

Select the **Amount Due tab** on the top of the booking screen to see invoice details. Promotional price reduction is listed as **Adjustments** and includes Wave promotion and Pay in Full reduction.



## Step 6:

For Invoice Details by Sailor, select **Invoice Details** and promotional deductions are listed per Sailor for the reservation.



# Step 7:

For Pay in Full promotion to be made available, bookings cannot be stored or partially paid. When **Pay Now** is selected, the default amount is the total due for the voyage, which must be paid at time of booking.

